
Coarabesque Mounting instructions

Moonako

TO FILL THE MODULE




To fill with water:

Unscrew the cap using the provided key.

Fill the module with water untill the half.

Screw the cap.

Maximum volume:
Arco 180L, Arco 80 250L,
Arco Grande, Lungo 250L,
Limone 250L, Limone 80 350L, Mezzo
Limone 100L.
(Algal removal agent can be used in the water)



To fill with sand:

Unscrew the cap using the provided key.

Fill the module with sand untill the half.

Screw the cap.


Maximum quantities of sand: Arco 180kg, Arco 80 250kg, Arco Grande, Lungo 250kg, Limone 250kg, Limone 80 350kg, Mezzo Limone 100kg.

FIXATION TO THE GROUND

Arabesque modules can be fixed to the ground with stainless steel brackets.

The stainless steel brackets have to be screwed on the Arabesque module with M8 screws.

The brackets allow fixing to the floor using concrete specific screws or threaded rods M10. 4 brackets/module.



CO CLEANING INSTRUCTIONS

Polyethylene withstands most detergents.

No specific maintenance is requested.

Cleaning: basic cleaning with soft sponge and hot water or pressure washer.